



## ASSEMBLY INSTRUCTIONS STOCKHOLM 5' BED

IMPORTANT: READ THESE INSTRUCTIONS CAREFULLY BEFORE ASSEMBLING OR USING YOUR STOCKHOLM 4' BED FRAME.

PLEASE KEEP THESE INSTRUCTIONS FOR FUTURE REFERENCE.

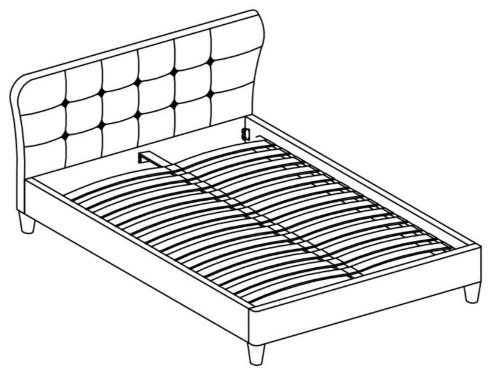
## **HEALTH & SAFETY:**

DO NOT jump on this bed frame. DO NOT use this bed frame if any parts are missing, damaged or worn. DO NOT use this bed frame unless all fixings are secured. Please keep small parts out of reach of children. Always use on a level, even surface.

**WARNING:** If this bed is placed on a non-carpeted floor you must place some protection under all legs to stop the bed frame from moving. If this is not adhered to there is no guarantee if the bed frame collapses.

## **CARE & MAINTENANCE:**

Assemble in the room of use. Periodically check all screws & fixings to ensure they are secure. DO NOT push the bed frame as this will damage the legs. Always lift the bed with two people to reposition. Keep any sharp objects away from the frame.









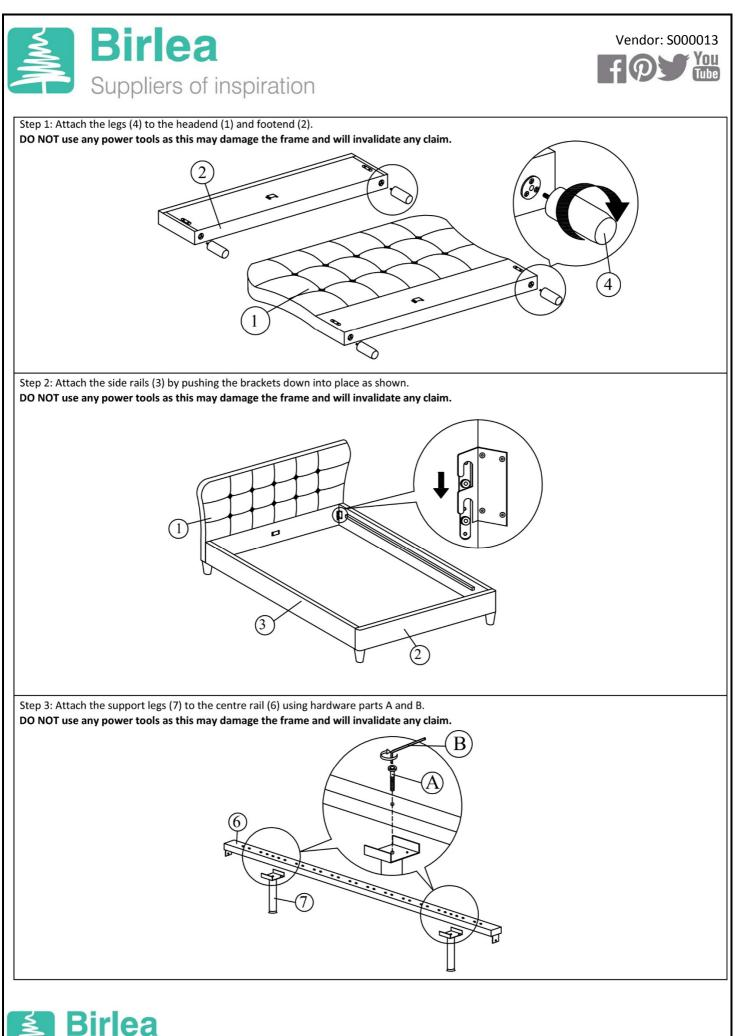
Description		Вох	Qty
Headend		1	1
Footend		2	1
Side Rail	Ŵ	2	2
Legs	$\bigcirc$	2	4
Slat		2	28
Centre Rail		2	1
Support Leg	<b>}</b>	2	2
	Headend Footend Side Rail Legs Slat Centre Rail	Headend Footend Side Rail Legs Slat Centre Rail	Headend 1   Footend 2   Side Rail 2   Legs 2   Slat 2   Centre Rail 2

Hardware List (Found in box 2)					
Parts	Description	Вох	Qty		
А	M6 x 40 mm JCBC	2	2		
В	Allen Key M4 x 65 mm	2	1		
С	Allen Key M5 x 70 mm	2	1		
D	M4 x 25 mm CSK	2	2		
Е	Double Slat Cap	2	14		
F	Single Slat Cap	2	28		

\*You will need a screwdriver (not provided)



www.birlea.com



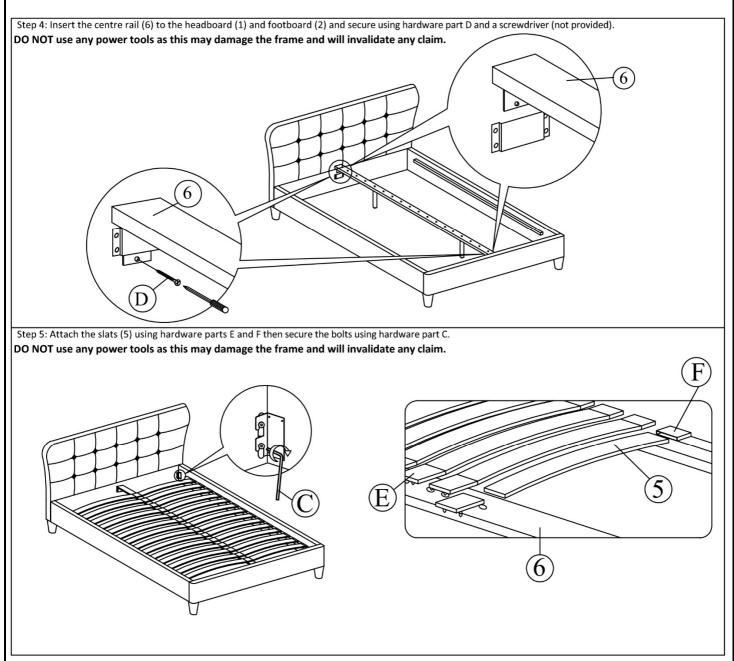
Suppliers of inspiration

www.birlea.com

Page 3 of 4







## Additional Information:

- For complete product information, images and dimension diagrams please visit the website www.birlea.com
- If you have any issues with your item please contact the retailer directly you purchased it from who will be able to resolve any issues with Birlea.
- Why don't you send us photos of your assembled furniture to info@birlea.com to be shared in our #birlea feature on Instagram.



www.birlea.com